

This form is for all levels and subjects and should be signed and dated by the applicant (who must be 18 or over) as the person accepting responsibility for entering the candidates, for receiving communications and for all payments due.

Please send your entry form and *cheque* payment to:

Exam Entry, Medina Foundation for Music, CO/66, Guze Damato Str, Paola PLA1243

| A. Session Details Please Tick. | | | | | | | | | | | | | |
|--|------|---|--|--|--|--|--|--|--|--|--|--|--|
| Examination Period: Spring Autumn | | | | | | | | | | | | | |
| This form is being submitted as a: | | | | | | | | | | | | | |
| Self Entry Teacher Entry School or Institution Entry | | | | | | | | | | | | | |
| B. Applicant Det | ails | ; | | | | | | | | | | | |
| Title | | | | | | | | | | | | | |
| Name | | | | | | | | | | | | | |
| Surname | | | | | | | | | | | | | |
| Degrees / Diplomas | | | | | | | | | | | | | |
| Name of School or Institution* | | | | | | | | | | | | | |
| Address Line 1 | | | | | | | | | | | | | |
| Address Line 2 | | | | | | | | | | | | | |
| Address Line 3 | | | | | | | | | | | | | |
| Locality | | | | | | | | | | | | | |
| Post Code | | | | | | | | | | | | | |
| Contact Numbers | | | | | | | | | | | | | |
| Email** | | | | | | | | | | | | | |

*To be filled only if candidate is being presented by a school or institution rather than a teacher. **Please Tick.

I would like to receive all notifications by email and do not need details sent by post

I will view my exam appointments online and do not need details sent by post

Thank you for helping us reduce paper use

| C. Candidate Details. <i>Please make copies of this page as required.</i> | | | | | | | | |
|--|----------------|------|-------------------------------|--|--|--|--|--|
| Name | | | | | | | | |
| Surname | | | | | | | | |
| Subject Code* | Level | М | odule | | | | | |
| Date of Birth | | Male | Female | | | | | |
| Alternative Assessment Arrangeme | ent Required** | * | Specific Date Requirements*** | | | | | |
| Name | | | | | | | | |
| Surname | | | | | | | | |
| Subject Code* | Level | Μ | odule | | | | | |
| Date of Birth | | Male | Female | | | | | |
| Alternative Assessment Arrangeme | ent Required** | k | Specific Date Requirements*** | | | | | |
| Name | | | | | | | | |
| Surname | | | | | | | | |
| Subject Code* | Level | Μ | odule | | | | | |
| Date of Birth | | Male | Female | | | | | |
| Alternative Assessment Arrangeme | ent Required** | * | Specific Date Requirements*** | | | | | |
| Name | | | | | | | | |
| Surname | | | | | | | | |
| Subject Code* | Level | Μ | odule | | | | | |
| Date of Birth | | Male | Female | | | | | |
| Alternative Assessment Arrangement Required** | | | Specific Date Requirements*** | | | | | |
| Name | | | | | | | | |
| Surname | | | | | | | | |
| Subject Code* | Level | Μ | odule | | | | | |
| Date of Birth | | Male | Female | | | | | |
| Alternative Assessment Arrangeme | ent Required** | * | Specific Date Requirements*** | | | | | |

* Please refer to Appendix Section A for list of subject codes.

** Please attach completed Alternative Assessment Arrangement form and relevant documentation.

*** Please indicate any specific date requests or dates to be avoided in section D below. Kindly note that this is applicable only for performance exams and that whilst every effort will be made to accommodate these special requests there is no guarantee that these requests will be met.

D. Specific Date Requirements. Please make copies of this page as required. Name Surname AM/PM Requested Date To Avoid Name Surname Requested AM/PM Date To Avoid Name Surname Requested To Avoid AM/PM Date Name Surname Date Requested To Avoid AM/PM Name Surname Requested To Avoid AM/PM Date Name Surname Requested AM/PM To Avoid Date Name Surname Requested To Avoid AM/PM Date Name Surname Requested AM/PM To Avoid Date Name Surname Requested To Avoid AM/PM Date Name Surname Requested To Avoid AM/PM Date

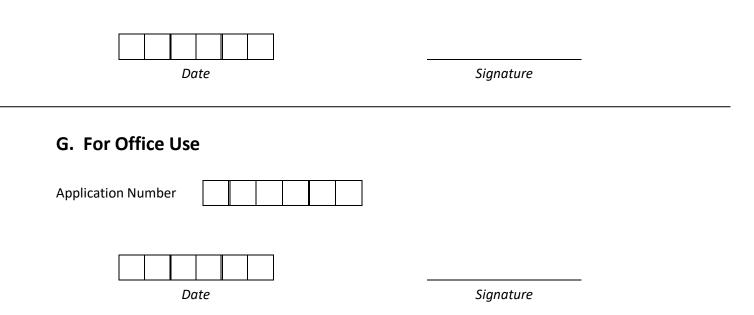
| E. Fees. Pleas | se make copi | es of this page as required. | | | |
|----------------|--------------|------------------------------|-------------|---|--|
| Subject Code | | Level Mc | dule | | |
| Fee* | € | No. of Entries | Total | € | |
| Subject Code | | Level Mc | dule | | |
| Fee* | € | No. of Entries | Total | € | |
| Subject Code | | Level Mc | dule | | |
| Fee* | € | No. of Entries | Total | € | |
| Subject Code | | Level Mc | dule | | |
| Fee* | € | No. of Entries | Total | € | |
| Subject Code | | Level Mc | dule | | |
| Fee* | € | No. of Entries | Total | € | |
| Subject Code | | Level Mc | dule | | |
| Fee* | € | No. of Entries | Total | € | |
| Subject Code | | Level Mc | dule | | |
| Fee* | € | No. of Entries | Total | € | |
| Subject Code | | Level Mc | dule | | |
| Fee* | € | No. of Entries | Total | € | |
| Subject Code | | Level Mc | dule | | |
| Fee* | € | No. of Entries | Total | € | |
| Subject Code | | Level Mc | dule | | |
| Fee* | € | No. of Entries | Total | € | |
| Subject Code | | Level Mc | dule | | |
| Fee* | € | No. of Entries | Total | € | |
| Subject Code | | Level Mc | dule | | |
| Fee* | € | No. of Entries | Total | € | |
| Subject Code | | Level Mc | dule | | |
| Fee* | € | No. of Entries | Total | € | |
| | | | | | |
| | | | Grand Total | € | |

*For list of examination fees please refer to Appendix Section B

F. Declaration

| Enclosed please find cheque payable to the Medina Foundation of Music for | € | |
|---|---|--|
|---|---|--|

I confirm that the details submitted in this application form are correct and undertake to abide by the current assessment policies and procedures of the MFM.




 \gg

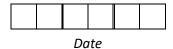
To be returned to applicant

H. Confirmation of Receipt

Thank you for your application. Your Application Number is



Please quote this number if you have any queries with regards to this application.



Signature

Appendix

A. Subject Codes

| Written Paper: | WRT |
|--------------------|-----|
| Piano Performance: | PNO |

B. Examination Fees

Written Paper

| Level 1 Module 1 | € | Level 4 Module 1 | € |
|------------------|---|------------------|---|
| Level 1 Module 2 | € | Level 4 Module 2 | € |
| Level 1 Module 3 | € | Level 5 | € |
| Level 2 Module 1 | € | Level 6 | € |
| Level 2 Module 2 | € | Level 7 | € |
| Level 3 Module 1 | € | | |
| Level 3 Module 2 | € | | |

Performance

| Level 1 Module 1 | € | Level 4 Module 1 | € |
|------------------|---|------------------|---|
| Level 1 Module 2 | € | Level 4 Module 2 | € |
| Level 1 Module 3 | € | Level 5 | € |
| Level 2 Module 1 | € | Level 6 | € |
| Level 2 Module 2 | € | Level 7 | € |
| Level 3 Module 1 | € | | • |
| Level 3 Module 2 | € | | |

Late entries will only be accepted at the discretion of the Principal and will not be accepted if received less than fifteen (15) days before the exam date. Entries which are received following the application closing date will be subject to the following surcharges:

- for late entries received up to 21 days before the exam date: + 50% of the entry fee.
- for late entries received between 20 and 15 days before the exam date: + 85% of the entry fee.

Deferred Examinations entry fee is 50% of the regular entry fee.